

The development and validation of the Leiden Bother and Needs Questionnaire for patients with pituitary disease: the LBNQ-Pituitary

Cornelie D. Andela¹ · Margreet Scharloo² · Steven Ramondt³ · Jitske Tiemensma³ · Olga Husson⁴ · Sofia Llahana⁵ · Alberto M. Pereira¹ · Ad. A. Kaptein² · Noëlle G. A. Kamminga⁶ · Nienke R. Biermasz¹

Published online: 25 January 2016

© The Author(s) 2016. This article is published with open access at Springerlink.com

Abstract

Background Patients report persisting impairment in quality of life (QoL) after treatment for pituitary disease. At present, there is no questionnaire to assess (a) whether patients with pituitary disease are bothered by these consequences, and (b) their needs for support.

Objective To develop and validate a disease-specific questionnaire for patients with pituitary disease which incorporates patient perceived bother related to the consequences of the disease, and their needs for support.

Methods Items for the Leiden Bother and Needs Questionnaire for patients with pituitary disease (LBNQ-Pituitary) were formulated based on results of a recent focus group study (n = 49 items). 337 patients completed the

Electronic supplementary material The online version of this article (doi:10.1007/s11102-016-0707-4) contains supplementary material, which is available to authorized users.

- Department of Medicine, Division of Endocrinology and Center for Endocrine Tumors, C7-Q, Leiden University Medical Center, P.O. Box 9600, 2300 RC Leiden, The Netherlands
- Medical Psychology, Leiden University Medical Center, Leiden, The Netherlands
- ³ Psychological Science, University of California, Merced, CA, USA
- Department of Medical Psychology, Radboud University Medical Center, Nijmegen, The Netherlands
- ⁵ Center for Behavioural Medicine, University College London, London, UK
- Department of Neurology, Leiden University Medical Center, Leiden, The Netherlands

LBNQ-Pituitary and six validated QoL questionnaires (EuroQoL-5D, SF-36, MFI-20, HADS, AcroQol, CushingQoL). Construct validity was examined by exploratory factor analysis. Reliabilities of the subscales were calculated with Cronbach's alphas, and concurrent validity was assessed by calculating Spearman's correlations between the LBNQ-Pituitary and the other measures.

Results Factor analyses produced five subscales (i.e., mood problems, negative illness perceptions, issues in sexual functioning, physical and cognitive complaints, issues in social functioning) containing a total of 26 items. All factors were found to be reliable (Cronbach's alphas all \geq .765), and the correlations between the dimensions of the LBNQ-Pituitary and other questionnaires (all $P \leq .0001$) demonstrated convergent validity.

Conclusions The LBNQ-Pituitary can be used to assess the degree to which patients are bothered by the consequences of the pituitary disease, as well as their needs for support. It could also facilitate an efficient assessment of patients' needs for support in clinical practice. We postulate that paying attention to needs for support will lead to optimal patient care (e.g., improvement in psychosocial care), and positively affect QoL.

Keywords Patient-reported-outcome · Needs · Quality of life · Illness perceptions · Pituitary adenomas · Acromegaly · Cushing's disease · Cushing's syndrome · Prolactinoma · Non-functioning pituitary macroadenoma · Hypopituitarism

Introduction

Pituitary adenomas can cause several symptoms in the physical, psychological, and social domain, and can be treated by surgery, drug treatment or additional



radiotherapy. Symptoms can (partly) resolve upon treatment, but many patients will have permanent hypopituitarism and will require life-long multiple hormone replacement therapy and/or will experience remaining symptoms [1]. In line with these findings, research in patients with pituitary diseases demonstrated that patients report Quality of Life (QoL) impairments [2], also after long-term remission [3–6]. The increasing number of QoL studies in patients with pituitary disease suggests a growing interest in the patient's perspective [7]. QoL in patients with pituitary disease has been mainly evaluated by generic QoL questionnaires assessing several domains, diseasespecific QoL questionnaires assessing disease related QoL aspects, or domain-specific questionnaires assessing particular domain(s) of QoL. Disease-specific QoL questionnaires for pituitary diseases are available for Cushing's syndrome (i.e., CushingQoL, Tuebing CD-25 [8-10]), acromegaly (AcroQoL [11-13]) and growth-hormone deficiency (QoL-AGHDA [14]), whereas no questionnaires are available for patients with non-functioning pituitary adenoma or prolactinoma.

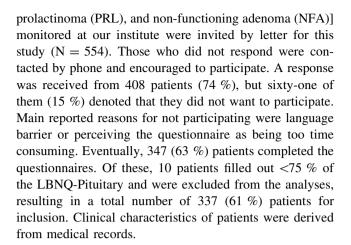
Recently, we performed a qualitative study utilizing focus group interviews in patients with pituitary diseases in order to further explore the patient's perspective on QoL [15]. Issues raised in these conversations were compatible with items of available questionnaires, but other topics also emerged. New issues raised that are not covered in existing questionnaires were visual problems, fear of recurrence of the pituitary adenoma, problems with an altered personality, and lack of sympathy and understanding by others. Furthermore, patients reported unmet needs regarding care, such as dissatisfaction with other aspects of medical care i.e., psychological support [15]. In contrast to the large number of studies measuring QoL in patients with pituitary disease, only few studies suggest strategies to improve QoL [7]. Exploration of the patient's perspective is crucial in identifying potential unmet needs and aspects for improvement in QoL.

Therefore, the aim of the present study was to develop and validate a new questionnaire aiming to assess the degree to which patients are bothered by the consequences of their pituitary disease, as well as their needs for support. The patient's perspective elucidated during the focus group conversations [15] formed the basis for the development of this questionnaire.

Patients and methods

Patients

Patients between 18 and 80 years old with a pituitary disease [i.e., Cushing's disease (CD), acromegaly (ACRO),



Diagnosis, treatment and follow-up

Details on diagnostic criteria and criteria for remission and follow-up have been previously described: CD [16], ACRO [3], PRL [5], NFA [17]. Essentially, international guidelines for diagnosis, management were followed. At the time of the current study, all patients were in remission or well controlled with medical treatment regimens.

Procedure

All patients were asked to complete our newly developed questionnaire (see next paragraph), two generic QoL questionnaires and two domain-specific questionnaires. In addition, patients with CD or ACRO were also asked to fill out a disease-specific QoL questionnaire (CushingQoL or AcroQoL, respectively). Based on the preference of the patient, questionnaires were sent by email (online survey) or by regular mail, in order to increase response rate. 255 patients completed the questionnaire online, 82 patients by postal survey. Previous research demonstrated that paper-and-pencil and online surveys did not lead to different results [18]. The Medical Ethical Committee of the LUMC approved this study.

Development of LBNQ-Pituitary

The items of the Leiden Bother and Needs Questionnaire for patients with Pituitary disease (LBNQ-Pituitary) were derived from recent focus group conversations [15]. The format of the LBNQ-Pituitary was based on the "Belastungsfragebogen Parkinson kurzversion (BELA-P-k)" (Questionnaire on psychosocial Burden and Needs for help in Parkinson's disease) [19], which has been found to be valid and reliable for Dutch patients with Parkinson's disease [20].

Consequently, each item consists of three parts. Part A) a screening question to ask whether a certain complaint is



present (Yes/To a certain extent/No). For some questions regarding fertility, their family or their partner, patients could also indicate "Not applicable". Part B) a question on the extent by which the patients is bothered by the complaint ($Bothered\ by\ (Bb)$). Part C) a question to assess how much importance patients place on the attention form their healthcare provider for their complaint [$Needs\ for\ Support\ (NfS)$]. Part B and C were scored on a 5-point Likert scale (0 = "not at all" to 4 = "extremely") and (0 = "not important" to 4 = "extremely important").

The initial LBNQ-Pituitary consisted of 49 items and one open-ended question (Supplement 1). To establish face validity, items were reviewed by experts from the field i.e., psychologists (MS, NGAK, AAK) and endocrinologists (NRB, AMP). In order to confirm the content and face validity (i.e., relevance, comprehensibility and acceptability of the items), cognitive debriefing interviews with 4 patients were conducted by the investigator (CDA).

Validated questionnaires to test concurrent validity

Generic QOL questionnaires

EuroQoL-5D (EQ-5D) assesses the current health status reflected in five health dimensions: mobility, self-care, usual activities, pain/discomfort, and anxiety/depression. Scores are expressed on a 1–3 scale per dimension, with higher scores indicating worse QoL. The questionnaire also includes a visual analogue scale (VAS) ranging from 0 to 100 for recording an individual's rating of their current health-related well-being, with higher scores indicating a better health status. The EQ-5D was found to be reliable and valid [21].

MOS Short Form 36 (SF-36) assesses functional status and general well-being during the previous month. The items cover nine health concepts: (1) physical functioning, (2) social functioning, (3) role limitation (physical), (4) role limitation (emotional), (5) mental health, (6) vitality, (7) pain, (8) general health perception, and (9) general perception of change in health. Scores are expressed on a 0–100 scale, and higher scores indicate a better QoL. The SF-36 has been found to be reliable and valid [22, 23].

Domain-specific QoL questionnaires

Multidimensional Fatigue Inventory (MFI-20) assesses fatigue, using a five-point scale. Five different dimensions can be calculated: (1) general fatigue, (2) physical fatigue, (3) reduced activity, (4) reduced motivation, and (5) mental fatigue. Scores vary from 0 to 20; with higher scores indicating greater fatigue. The MFI-20 yields adequate levels of reliability and validity [24].

Hospital Anxiety and Depression Scale (HADS) assesses anxiety and depressive symptoms and consists of 14 items on a 4-point scale, and both anxiety (7 items) and depression (7 items) scores range from 0 to 21 points. Higher scores indicate more severe anxiety and/or depressive symptoms. A score >8 points on one of the subscales is being used to indicate patients as being anxious or depressed respectively [25]. The HADS yields adequate levels of reliability and validity [26, 27].

Disease-specific QoL questionnaires

AcroQoL assesses acromegaly-related QoL and consists of 22 questions on a five-point scale. Three different dimensions can be calculated: (1) physical score, (2) psychological-appearance, (3) psychological-personal relations, and a total score. Lower scores indicate worse QoL. The AcroQoL was found to be reliable and valid [11–13].

CushingQoL assesses Cushing-related QoL and consists of 12 questions on a five-point scale. The total score ranges from 12 to 60, with a lower score indicating worse QoL. The CushingQoL yields adequate levels of reliability and validity [10, 28].

Statistics

In order to assess the construct validity of the LBNQ-Pituitary, an exploratory factor analysis was performed on all items using the *Bothered by* (Bb) scores (n = 49). We conducted exploratory factor analysis using oblique rotation. To check for multicollinearity the correlation matrix was studied. The Kaiser–Meyer–Olkin (KMO) measure was used to test for sampling adequacy. KMO can range from 0 to 1, with values near 0 indicating diffusion in the pattern of correlations, and values near 1 indicating compact patterns of correlation. Internal consistency of the LBNQ-Pituitary dimensions was measured using Cronbach's alpha coefficients.

To establish concurrent validity correlations between Bb scores and scores on the other questionnaires were calculated. Pearson's correlations were calculated when data were normally distributed and Spearman's correlations were calculated when data were not normally distributed. Correlation coefficients ranging from .10 to .30 indicate a small effect, .30 to .50 a medium effect, and >.50 a large effect. It was expected that scales that are conceptually related correlate moderately to highly with one another (convergent validity). Conversely, scales with a less clear or absent conceptual relation are expected to show weak correlations (divergent validity). In order to correct for multiple testing the Bonferroni correction was applied and the level of significance was set at $P \le .0001$.



Discriminant validity was examined by LBNQ-Pituitary scores between the different pituitary diseases and by using the HADS cut-off points (score >8 points). For the comparison between pituitary diseases an ANOVA was used when data were normally distributed and a Kruskal–Wallis Test was used when data were not normally distributed. For the comparison between patients being clinically anxious or depressed, independent sample t-tests were used when data were normally distributed, and Mann–Whitney U tests when data were not normally distributed. The level of significance was set at P < .05.

Results

Cognitive debriefing interviews

The LBNQ-Pituitary was completed by four patients in the presence of the investigator (CDA) (3 men and 1 woman; mean age: 57.5 ± 18.7 years). Patients were asked to fill-out the questionnaire and were asked about their thoughts about the questions and whether they thought items were missing. Patients agreed with the items and found it relevant that attention was being paid to the psychosocial consequences of their disease. The LBNQ-Pituitary proved to be feasible and there were no cues for missing items. Only question 49 ('As a consequence of my pituitary condition, I experience difficulties in performing my work') was adapted by adding the answer option "Not applicable".

Patient characteristics (Table 1)

The full survey was completed by 337 patients (61 % females). The mean age of patients was 56.8 ± 13.7 years with a mean duration since diagnosis of 15.3 ± 11.4 years.

Frequency of reported bother and needs for support (Table 2)

The number of patients who reported to be bothered by a certain complaint (i.e., "This problem and its consequences bother me:" 3. Considerably or 4. Extremely) were counted, as well as the number of patients who reported a need for support for a certain complaint (i.e., "I find attention from my healthcare providers to be:" 3. Considerably important or 4. Extremely important). Among the most bothersome complaints, fatigue was mentioned by 63 patients (17 %), while a larger group reported need for support regarding fatigue from their healthcare providers (25 %).

Construct validity and reliability analysis (Table 3)

Of the initial 49 items, after factor analyses 26 items remained (see Supplement 2 for a detailed description). A factor structure with five factors with eigenvalues over Kaiser's criterion 1 and a total explained variance of 58.5 % fitted the data best. The KMO measure of sampling adequacy was 0.94 indicating adequate fit for factor analysis (i.e., the data are likely to factor well) [29]. Cronbach alpha's were calculated for each factor, and all factors were found to be reliable (Cronbach's alpha .765, or higher).

All items that fell out during factor analyses were inspected (n = 23). Some items appeared to be of interest only for a subset of subjects, for instance, 'Deteriorated partner relationship', 'Worries not being able to have children' and 'Feeling to fail in care for family' and were kept as optional items for these subjects. Furthermore, some items appeared rather disease specific, and of significant interest for the respective diseases; 'Difficulties letting go of certain thoughts', 'Jealousy', 'Trouble accepting', 'Sleeping problems', 'Sadness' and 'Shame' were more relevant to patients with CD, whereas 'Negative thoughts about medication' turned out to be more relevant to patients with PRL, and 'Impaired eyesight' more relevant to patients with NFA. Therefore, these items (n = 8)were retained in the questionnaire and added as optional questions for patients with CD, PRL or NFA. The sum scores of the subscales were all transformed to a 0-100 scale. The final LBNO-Pituitary consisted of 26 items, which can be extended by three optional items being relevant for a subset of patients and eight optional items being relevant for a specific pituitary condition. For an overview of retained items see Supplement 3.

Concurrent validity (Table 4)

As expected, a higher Bb score on Mood problems was strongly associated with worse mood on the EQ-5D, as well as with more anxiety and more depressive symptoms (HADS) (convergent validity). On the other hand, a higher Bb score on Mood problems was also strongly associated with more impairment in social functioning (SF-36) (less divergent validity). Furthermore, in patients with CD a higher Bb on Mood problems was strongly associated with worse disease-specific QoL.

A higher Bb score on Negative illness perceptions was strongly associated with more impairment in social functioning (SF-36), more anxiety and a higher total score on the HADS. In patients with CD a higher Bb score on Negative illness perceptions was strongly associated with worse disease-specific QoL.



Table 1 Patient characteristics

	Total $(n = 337)$	CD $(n = 72)^{a}$	ACRO $(n = 76)$	PRL (n = 92)	NFA ($n = 97$)
Gender (M/F)	131/206	16/56	38/38	23/69	54/43
Age (years)	56.8 (13.7)	54.5 (12.6)	60.6 (13.1)	50.7 (13.3)	61.3 (13.0)
Education [n (%)]					
Low	108 (32 %)	25 (35 %)	33 (43 %)	22 (24 %)	28 (29 %)
Medium	97 (29 %)	20 (28 %)	21 (28 %)	27 (29 %)	29 (30 %)
High	132 (39 %)	27 (37 %)	22 (29 %)	43 (47 %)	40 (41 %)
Marital status [n (%)]					
Single	43 (13 %)	11 (15 %)	7 (9 %)	15 (16 %)	10 (10 %)
Relationship/marriage	262 (78 %)	52 (72 %)	62 (82 %)	68 (75 %)	80 (83 %)
Divorced	17 (5 %)	7 (10 %)	3 (4 %)	5 (5 %)	2 (2 %)
Widow	15 (4 %)	2 (3 %)	4 (5 %)	4 4 %)	5 (5 %)
Pituitary surgery [n (%)]	228 (68 %)	53 (74 %)	68 (90 %)	26 (28 %)	81 (84 %)
Radiotherapy [n (%)]	76 (23 %)	22 (31 %)	19 (25 %)	10 (11 %)	25 (26 %)
Duration of follow-up (years)	15.3 (11.4)	16.2 (13.6)	18.7 (10.6)	16.1 (10.5)	11.3 (10.1)
Medical treatment for the pituitary disease ^b	231 (69 %)	49 (68 %)	52 (68 %)	61 (66 %)	69 (71 %)

CD Cushing's disease, ACRO acromegaly, PRL prolactinoma, NFA non-functioning pituitary adenoma

Table 2 Top-10 highest bothers and needs for support

↑ Highest bothered by (Bb)	n (%)	↑ Highest needs for support (NfS)	n (%)
Fatigue	63 (17)	Fatigue	84 (25)
Difficulties in performing work	42 (12)	Afraid that pituitary tumour will recur	68 (20)
Problems concentrating	37 (11)	Worried about physical symptoms	65 (19)
More sensitive to stressful situations	35 (10)	Problems concentrating	62 (18)
Pain	35 (10)	Less interested in sex	55 (16)
Going beyond own limits	34 (10)	Mood swings	55 (16)
Less interested in sex	34 (10)	Memory problems	54 (16)
Physical problems during sex	34 (10)	Difficulties in performing work	52 (15)
Sleeping problems	34 (10)	More sensitive to stressful situations	51 (15)
Difficulties letting go of certain thoughts	33 (10)	Sleeping problems	50 (15)

A higher Bb score on Issues in sexual functioning was associated with more impairment in disease-specific QoL in patients with CD and in patients with ACRO (i.e., AcroQoL, except subscale Psychological appearance).

As expected, a higher Bb score on Physical and Cognitive complaints was strongly correlated with more impairments in the performance of daily activities (EQ-5D), worse general well-being (VAS EQ-5D), more impairments in physical functioning, more physical role limitations, and more pain (SF-36) (convergent validity). On the other hand, a higher Bb score on Physical and Cognitive complaints was also strongly associated with more impairment in social functioning, more emotional role limitations (SF-36), more anxiety and more depressive

symptoms (HADS) (less divergent validity). In addition, it was associated with worse disease-specific QoL in patients with CD and in patients with ACRO (i.e., AcroQoL Physical score and Total score) (convergent validity), whereas no significant correlations were found with the AcroQoL subscales Psychological-appearance and Psychological-personal relations (divergent validity).

As expected, a higher Bb score on Issues in social functioning was strongly associated with more impairment in social functioning (SF-36) (convergent validity), whereas also high associations were found with physical and emotional role limitations (SF-36). Furthermore, a higher Bb score on Issues in social functioning was highly associated with more depressive symptoms and a higher



^a 21 patients were diagnosed with adrenal Cushing's syndrome, of whom 12 were treated with bilateral adrenalectomy and 10 were treated with unilateral adrenalectomy

b Hormonal replacement therapy and/or suppressant medication

Table 3 Results of final factor analysis existing of 26 items

Item (item no.)	Mood problems	Negative illness perceptions	Issues in sexual functioning	Physical and cognitive complaints	Issues in social functioning
More easily irritated (20)	.780	.058	.097	074	.034
Changes in personality (18)	.595	137	.098	091	.120
Emotional reactions have changed (19)	.585	011	.027	219	.049
Mood swings (12)	.584	128	.091	125	.022
Anger (23)	.491	220	033	.056	.227
Panic (13)	.319	078	079	204	.224
Negative thoughts about how condition will progress (37)	028	809	018	040	.081
Negative thoughts about the extent to which the condition can be kept under control (38)	109	756	.043	029	.163
Negative thoughts about the consequences of the condition (36)	.135	678	050	027	.054
Worried about physical symptoms (16)	.218	537	.070	168	021
Afraid that pituitary tumour will recur (17)	.240	438	.159	.089	004
Less interested in sex (41)	.010	.040	.822	063	056
Physical problems during sex (40)	017	.017	.783	.018	.114
Guilt towards partner/close family (26)	.200	170	.305	051	.193
Problems concentrating (6)	.079	.066	.010	766	.097
Memory problems (8)	.114	.152	010	704	.127
Fatigue (1)	023	108	.185	694	096
Difficulties in doing several things at the same time (7)	.076	.015	.048	644	.137
Pain (2)	134	365	.028	501	.022
Going beyond own limits (33)	.167	135	.052	461	003
Changes in physical appearance (3)	.093	174	.052	358	.036
Circle of friends has become smaller (45)	127	017	.085	.027	.847
Loneliness (25)	.195	051	087	110	.682
Feeling uncomfortable in social situations (46)	.058	073	.046	.001	.620
Lack of understanding of the consequences of the condition from people in social circle (47)	.074	028	.025	130	.548
Feeling the need to be alone (30)	.260	038	.089	092	.421
Cronbach's alpha	.889	.861	.765	.876	.862

Factor loadings in bold

α: Cronbach's alpha coefficient

total score on the HADS (less divergent validity). In addition, it was associated with worse disease-specific QoL in patients with CD and patients with ACRO (i.e., Acro-QoL all subscales).

Finally, a higher total Bb score was strongly associated with more impairment in daily activities, worse mood (EQ-5D), worse general well-being (VAS EQ-5D), more impairment in social functioning, more physical and emotional role limitations, and more pain (SF-36). Likewise, a higher total Bb score was associated with more anxiety and more depressive symptoms (HADS). In addition, a higher Bb total score was associated with worse

disease-specific QoL in patients with CD and patients with ACRO (i.e., AcroQoL, except subscale Psychological appearance).

Discriminant validity

Between different pituitary diseases

Patients with CD reported a higher Bb and NfS score on Physical and Cognitive complaints compared to the other groups (ACRO, PRL, NFA) (P = .004 and P = .043, respectively). Furthermore, patients with CD reported a



Table 4 Significant correlations between Bothered by scores on the subscales of the LBNQ-Pituitary and QoL measures

	Mood problems	Negative illness perceptions	Issues in sexual functioning	Physical and cognitive complaints	Issues in social functioning	Total Bb
EQ-5D						
Mobility		.261		.297	.236	.275
Selfcare				.232	.214	.221
Daily activity	.387	.459	.304	.547	.449	.534
Pain	.302	.369		.480	.337	.421
Mood	.499	.440	.340	.422	.427	.501
VAS (well-being)	496	482	335	596	413	599
SF-36						
Physical functioning	358	433	244	518	418	483
Social functioning	599	534	414	629	662	690
Role limitations physical	457	489	329	639	530	611
Role limitations emotional	492	406	328	569	531	561
Mental health	247	209				220
Vitality	252			289		264
Pain	372	432	240	559	436	505
General health		220		257		248
Health change						
MFI-20						
General fatigue						
Physical fatigue						
Reduced activity						
Reduced motivation		220		245	220	265
Mental fatigue						
HADS						
Anxiety	.598	.552	.389	.530	.471	.612
Depression	.576	.493	.458	.632	.565	.670
Total score	.659	.572	.469	.649	.573	.716
CushingQoL	696	661	675	873	802	884
AcroQoL						
Physical score			513	705	586	661
Psychological- appearance					509	
Psychological-personal relations			593		525	563
Total score			533	575	644	613

All Spearman's correlations, $P \leq .0001$. Empty cells: correlation was not significant. Bold: correlations ($r \geq .500$)

higher Bb score on Issues in Social functioning, as well as a higher Bb Total score compared to patients with PRL (P=.004 and P=.023, respectively). In addition, patients with CD reported a higher NfS score on Issues in Social functioning, as well as Total NfS compared to patients with ACRO (P=.012 and P=.034, respectively) (Supplement 4). On all other subscales of the LNBQ-Pituitary no significant differences were found,

pointing to a considerable overlap in perceived consequences between pituitary diseases.

Cut-off scores HADS (Fig. 1a, b)

Based on the clinically used cut-off score of the HADS it was observed that 47 patients (14 %) were clinically anxious and 45 (13 %) were clinically depressed. Based on this



observation, groups were formed (anxious vs. not anxious; depressed vs. not depressed) and the scores on the Bb subscales of the LBNQ-Pituitary were compared between groups. It was found that patients who could be classified as anxious and/or depressed (>8 points on HADS subscales respectively) showed higher scores on all Bb subscales, as well as the Bb Total score ($P \le .0001$).

Discussion

The present study demonstrated that the resultant factors derived from the exploratory factor analysis of the *Bothered by* (Bb) items of the LBNQ-Pituitary were in accordance with the themes discussed in the focus group conversations i.e., mood problems, negative illness perceptions, issues in sexual functioning, physical and cognitive complaints, and issues in social functioning [15]. Internal consistency of these underlying dimensions was supported by high Cronbach's alphas. Convergent validity was observed for the subscales Mood problems, Physical

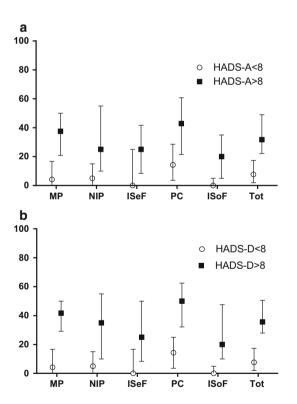


Fig. 1 a *Bothered by* scores of patients with versus without anxiety. **b** *Bothered by* scores of patients with versus without depression. Median and inter quartile range (IQR). *HADS-A* Anxiety subscale of the Hospital Anxiety and Depression Scale, *HADS-D* Depression subscale of the Hospital Anxiety and Depression Scale, *MP* mood problems, *NIP* negative illness perceptions, *ISeF* issues in sexual functioning, *PC* physical and cognitive complaints, *ISoF* issues in social functioning, *Tot* total score

and Cognitive complaints and Issues in social functioning. Although divergent validity was also observed by no or weaker correlations with incongruous subscales, some strong correlations were observed between these LBNQ-Pituitary subscales and non-corresponding subscales, such as the strong correlation between Bb subscale Mood problems and Social functioning (SF-36). Furthermore, the LBNQ-Pituitary showed good discriminant validity between patients with various pituitary disease (e.g., patients with CD reported a higher score on Bb and NfS subscales compared to the other groups) and between patients being anxious or depressed as determined by the scores on the HADS.

Based on the results of our recent focus group study [15] it was assumed that physical and cognitive complaints would be identified as two separate dimensions. Surprisingly, in the present study physical complaints and cognitive complaints both loaded on one factor. A possible explanation might be that the question assessing fatigue was not explicitly divided into physical fatigue and mental fatigue. We speculate that specifying this item in future research, might result in fatigue being represented in two factors.

The subscale Negative illness perceptions showed strong correlations with social functioning (SF-36) and anxiety (HADS). These correlations could be explained by previous literature showing that illness perceptions contribute to QoL in patients with pituitary disease [30, 31], and in other patient populations [32, 33]. Furthermore, the subscale Issues in sexual functioning showed strong correlations with disease-specific QoL (i.e., CushingQoL, AcroQoL), whereas only small to moderate associations were found with generic QoL measures. This is probably explained by the fact that both disease-specific QoL measures include items about sexuality, whereas the generic measures do not assess sexuality. This observation points to convergent validity of this subscale. Furthermore, it could be observed that scores on the LBNQ-Pituitary correlate highly with outcomes on the disease-specific questionnaires, which supports the convergent validity in terms of disease specificity.

The observation that strong correlations were observed between incongruous subscales, could possibly be explained by the tight connections between the domains of the biopsychosocial model [34], such as that mood problems might also result in less social functioning. Surprisingly, the LBNQ-Pituitary showed only weak correlations with the Multidimensional Fatigue Inventory-20. This might also be explained by the fact that fatigue was assessed with just one item in the present version of the LBNQ-Pituitary.

Furthermore, the disease-specific bother of pituitary adenomas observed in this study is in accordance with



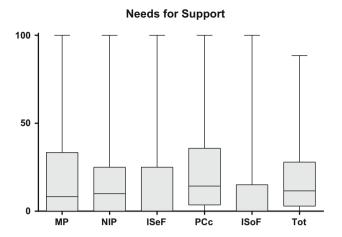


Fig. 2 Needs for support. Distribution of needs for support (range 0–100), with a higher score indicating a greater need for support. MP mood problems, NIP negative illness perceptions, ISeF issues in sexual functioning, PC physical and cognitive complaints, ISoF issues in social functioning, Tot total score

previous literature, with patients with CD reporting the largest negative impact on QoL [7, 35, 36]. The LBNQ-Pituitary offers the possibility to assess bother and needs for support in people with pituitary disease in general with potential comorbid hypopituitarism, while it can also be used to assess aspects related to specific pituitary disease, such as CD or PRL. Moreover, since there are no questionnaires available for patients with NFA or PRL, the LBNQ-Pituitary can be used in these patient groups.

To the best of our knowledge, no work has been published reporting a similar questionnaire to the LBNQ-Pituitary which can assess to which extent patients are bothered by consequences of the disease, as well as their needs for support. We postulate that this questionnaire will provide valuable information, in addition to already available QoL data, which is needed for the improvement of psychosocial care in patients with pituitary disease. Furthermore, the LBNQ-Pituitary can be used by clinicians to distinguish between specific bothers and/or specific needs for support. Awareness of patients' needs for support could facilitate the translation from patients' needs to optimal patient care. For an overview of the distribution of reported needs for support in our cohort, see Fig. 2. Considering the fact that unmet needs are found to influence QoL [37], and that patients with pituitary disease previously reported unmet needs (e.g., "better cooperation and communication between medical specialties", "absence of recognition for certain complaints") [15], we postulate that paying attention to patients' needs for support will positively affect QoL.

In conclusion, the LBNQ-Pituitary can be used to assess whether patients are bothered by the consequences of the disease, as well as their needs for support. Nevertheless, future research is needed to further establish the psychometric properties, for instance by the use of a confirmatory factory analysis in another cohort in the Netherlands, but also in patients from a different country and with a different language. The LBNQ-Pituitary can be used in clinical research (e.g., to compare bother and needs for support between groups, to evaluate the effect of interventions regarding bother and needs). It can also be used to facilitate the efficient assessment of bother and needs for support in patients with pituitary disease in clinical practice, and further research into this area is warranted.

Acknowledgments We thank all patients for their participation.

Funding This research was funded by an unrestricted educational grant from Ipsen.

Compliance with ethical standards

Conflict of interest The authors have no conflict of interest to report.

Open Access This article is distributed under the terms of the Creative Commons Attribution 4.0 International License (http://creativecommons.org/licenses/by/4.0/), which permits unrestricted use, distribution, and reproduction in any medium, provided you give appropriate credit to the original author(s) and the source, provide a link to the Creative Commons license, and indicate if changes were made.

References

- Gardner D, Shoback D (2011) Basic and clinical endocrinology, 9th edn. McGrawHill, Singapore, pp 100–101
- Johnson MD, Woodburn CJ, Vance ML (2003) Quality of life in patients with a pituitary adenoma. Pituitary 6:81–87
- Biermasz NR, van Thiel SW, Pereira AM, Hoftijzer HC, van Hemert AM, Smit JW, Romijn JA, Roelfsema F (2004) Decreased quality of life in patients with acromegaly despite long-term cure of growth hormone excess. J Clin Endocrinol Metab 89:5369–5376
- Dekkers OM, van der Klaauw AA, Pereira AM, Biermasz NR, Honkoop PJ, Roelfsema F, Smit JW, Romijn JA (2006) Quality of life is decreased after treatment for nonfunctioning pituitary macroadenoma. J Clin Endocrinol Metab 91:3364–3369
- Kars M, van der Klaauw AA, Onstein CS, Pereira AM, Romijn JA (2007) Quality of life is decreased in female patients treated for microprolactinoma. Eur J Endocrinol 157:133–139
- van Aken MO, Pereira AM, Biermasz NR, van Thiel SW, Hoftijzer HC, Smit JW, Roelfsema F, Lamberts SW, Romijn JA (2005) Quality of life in patients after long-term biochemical cure of Cushing's disease. J Clin Endocrinol Metab 90:3279–3286
- Andela CD, Scharloo M, Pereira AM, Kaptein AA, Biermasz NR (2015) Quality of life (QoL) impairments in patients with a pituitary adenoma: a systematic review of QoL studies. Pituitary 18:752–776
- Milian M, Teufel P, Honegger J, Gallwitz B, Schnauder G, Psaras T (2012) The development of the Tuebingen Cushing's disease quality of life inventory (Tuebingen CD-25). Part I: construction and psychometric properties. Clin Endocrinol (Oxf) 76:851–860



- Milian M, Teufel P, Honegger J, Gallwitz B, Schnauder G, Psaras T (2012) The development of the Tuebingen Cushing's disease quality of life inventory (Tuebingen CD-25). Part II: normative data from 1784 healthy people. Clin Endocrinol (Oxf) 76:861–867
- Webb SM, Badia X, Barahona MJ, Colao A, Strasburger CJ, Tabarin A, van Aken MO, Pivonello R, Stalla G, Lamberts SW, Glusman JE (2008) Evaluation of health-related quality of life in patients with Cushing's syndrome with a new questionnaire. Eur J Endocrinol 158:623–630
- Badia X, Webb SM, Prieto L, Lara N (2004) Acromegaly Quality of Life Questionnaire (AcroQoL). Health Qual Life Outcomes 2:13
- Webb SM, Badia X, Surinach NL (2006) Validity and clinical applicability of the acromegaly quality of life questionnaire, AcroQoL: a 6-month prospective study. Eur J Endocrinol 155:269–277
- 13. Webb SM, Prieto L, Badia X, Albareda M, Catala M, Gaztambide S, Lucas T, Paramo C, Pico A, Lucas A, Halperin I, Obiols G, Astorga R (2002) Acromegaly Quality of Life Questionnaire (ACROQOL) a new health-related quality of life questionnaire for patients with acromegaly: development and psychometric properties. Clin Endocrinol (Oxf) 57:251–258
- McKenna SP, Doward LC, Alonso J, Kohlmann T, Niero M, Prieto L, Wiren L (1999) The QoL-AGHDA: an instrument for the assessment of quality of life in adults with growth hormone deficiency. Qual Life Res 8:373–383
- Andela CD, Niemeijer ND, Scharloo M, Tiemensma J, Kanagasabapathy S, Pereira AM, Kamminga NG, Kaptein AA, Biermasz NR (2014) Towards a better quality of life (QoL) for patients with pituitary diseases: results from a focus group study exploring QoL. Pituitary 18:86–100
- Tiemensma J, Kokshoorn NE, Biermasz NR, Keijser BJ, Wassenaar MJ, Middelkoop HA, Pereira AM, Romijn JA (2010) Subtle cognitive impairments in patients with long-term cure of Cushing's disease. J Clin Endocrinol Metab 95:2699–2714
- Dekkers OM, Biermasz NR, Pereira AM, Roelfsema F, van Aken MO, Voormolen JH, Romijn JA (2007) Mortality in patients treated for Cushing's disease is increased, compared with patients treated for nonfunctioning pituitary macroadenoma. J Clin Endocrinol Metab 92:976–981
- Weigold A, Weigold IK, Russell EJ (2013) Examination of the equivalence of self-report survey-based paper-and-pencil and internet data collection methods. Psychol Methods 18:53–70
- Ellgring H, Seiler S, Perleth B, Frings W, Gasser T, Oertel W (1993) Psychosocial aspects of Parkinson's disease. Neurology 43:S41–S44
- Spliethoff-Kamminga NG, Zwinderman AH, Springer MP, Roos RA (2003) Psychosocial problems in Parkinson's disease: evaluation of a disease-specific questionnaire. Mov Disord 18:503-509
- EuroQoL group (1990) EuroQol—a new facility for the measurement of health-related quality of life. The EuroQol Group. Health Policy 16:199–208
- Brazier JE, Harper R, Jones NM, O'Cathain A, Thomas KJ, Usherwood T, Westlake L (1992) Validating the SF-36 health survey questionnaire: new outcome measure for primary care. BMJ 305:160–164

- Ware JE Jr, Sherbourne CD (1992) The MOS 36-item short-form health survey (SF-36). I. Conceptual framework and item selection. Med Care 30:473

 –483
- Smets EM, Garssen B, Bonke B, De Haes JC (1995) The Multidimensional Fatigue Inventory (MFI) psychometric qualities of an instrument to assess fatigue. J Psychosom Res 39:315–325
- Bjelland I, Dahl AA, Haug TT, Neckelmann D (2002) The validity of the Hospital Anxiety and Depression Scale. An updated literature review. J Psychosom Res 52:69–77
- Snaith RP, Zigmond AS (1986) The Hospital Anxiety and Depression Scale. Br Med J (Clin Res Ed) 292:344
- 27. Spinhoven P, Ormel J, Sloekers PP, Kempen GI, Speckens AE, van Hemert AM (1997) A validation study of the Hospital Anxiety and Depression Scale (HADS) in different groups of Dutch subjects. Psychol Med 27:363–370
- Santos A, Resmini E, Martinez-Momblan MA, Crespo I, Valassi E, Roset M, Badia X, Webb SM (2012) Psychometric performance of the CushingQoL questionnaire in conditions of real clinical practice. Eur J Endocrinol 167:337–342
- Hutcheson G, Sofroniou N (2009) The multivariate social scientist, 1999. In: Field A (ed) Discovering statistics using SPSS, 2nd edn. Sage Publications, London, p 659
- Tiemensma J, Kaptein AA, Pereira AM, Smit JW, Romijn JA, Biermasz NR (2011) Negative illness perceptions are associated with impaired quality of life in patients after long-term remission of Cushing's syndrome. Eur J Endocrinol 165:527–535
- Tiemensma J, Kaptein AA, Pereira AM, Smit JW, Romijn JA, Biermasz NR (2011) Affected illness perceptions and the association with impaired quality of life in patients with long-term remission of acromegaly. J Clin Endocrinol Metab 96:3550–3558
- Scharloo M, Kaptein AA, Schlosser M, Pouwels H, Bel EH, Rabe KF, Wouters EF (2007) Illness perceptions and quality of life in patients with chronic obstructive pulmonary disease. J Asthma 44:575–581
- 33. Kaptein AA, Scharloo M, Helder DI, Snoei L, van Kempen GM, Weinman J, van Houwelingen JC, Roos RA (2007) Quality of life in couples living with Huntington's disease: the role of patients' and partners' illness perceptions. Qual Life Res 16:793–801
- 34. Engel GL (1977) The need for a new medical model: a challenge for biomedicine. Science 196:129–136
- 35. van der Klaauw AA, Kars M, Biermasz NR, Roelfsema F, Dekkers OM, Corssmit EP, van Aken MO, Havekes B, Pereira AM, Pijl H, Smit JW, Romijn JA (2008) Disease-specific impairments in quality of life during long-term follow-up of patients with different pituitary adenomas. Clin Endocrinol (Oxf) 69:775–784
- 36. Baird A, Sullivan T, Zafar S, Rock J (2003) Quality of life in patients with pituitary tumors: a preliminary study. Qual Manag Health Care 12:97–105
- 37. Akechi T, Okuyama T, Endo C, Sagawa R, Uchida M, Nakaguchi T, Akazawa T, Yamashita H, Toyama T, Furukawa TA (2011) Patients' perceived need and psychological distress and/or quality of life in ambulatory breast cancer patients in Japan. Psychooncol 20:497–505

